

English Premium













Contents

Course Overview	3	
Introducing English Premium	4	
Student Area	6	
Teacher's Area	14	
Explore our Course	18	

Course Overview

General Information

Course type: Online English course for blended learning

Authors: Linda Miguez, Rebecca Smith, Rachel Hadfield, Dagny Griffin, Amber Sellers

ISBN: 978-9-082-22960-8

Target Market

English Premium is an English course aimed at primary and secondary education.

Levels

The course consists of eight levels, ranging from CEFR Pre-A1 to B2 (Beginners to Upper Intermediate).

Primary education				Secondary education
Pre-A1 (4 levels) A1	A2	B1	B2	C1*

^{*} C1 will be developed in the near future

Course Description

English Premium was written and developed by a team of experienced ESL teachers and IT experts. Combining the strengths of sound teaching practices and smart IT, English Premium is an exceptionally effective course.

The blended learning approach on which the course is based helps students to achieve better learning results. Students practice individually online. Teachers can use the downloadable lesson plans for interactive classroom lessons. Thanks to the built-in monitoring system, teachers can easily track their students' progress.

The course makes extensive use of authentic material and a wide range of features to stimulate student engagement.

During classroom lessons, the course focuses on actively using English. Students do not need a tablet or laptop during these lessons. If the school has facilities like computer labs or devices for every student, this will enable teachers to differentiate or let students work online during some of the classroom time.

Features

- 1. A highly effective combination of technology and classroom teaching.
- 2. An adaptive course allowing differentiation.
- 3. Engaging and stimulating modern content.
- 4. Widespread use of CLIL, cultural and socially relevant content.
- 5. Extensive vocabulary training including pronunciation practice.

Introducing English Premium

Language

Language taught: US English

Language exposure: US English, British English, Canadian English, Australian English

Components

Component	Content	Details
Online student environment	Online exercises (9000+)	300-1200 exercises per level
Online teacher environment	Monitoring system	
	Smartboard resources	
Downloads for teachers	Lesson plans	Approx. 6 lesson plans per unit
	Vocabulary lists	One downloadable list per unit

Course Structure

Holmwood's English Premium is built around a novel that has been written specifically for the purpose of learning English as a foreign language. The course is divided up into units and levels with a test at the end of each unit and level. The levels are aligned to the Common European Framework of Reference for Languages.

The course consists of two parts: a **student area** and a **teachers' area**. The student area provides guided input and practice for both active and passive skills: reading, writing, listening, speaking, vocabulary and grammar.

The teachers' area enables teachers to monitor their students' progress and to prepare classroom lessons. For each unit a series of lesson plans and smartboard resources are provided. The lesson plans concentrate on practicing active skills; speaking and writing.

Integration

English Premium is highly integrated. Each unit has been created to ensure that students retain the information that is learned. A typical problem with learning is that without constant reviewing we forget the majority of what we have learned. This is known as the **forgetting curve** (Hermann Ebbinghaus, Memory: A Contribution to Experimental Psychology, 1885).

Holmwood's English Premium is created to reduce the effect of forgetting by constantly recycling vocabulary and grammar structures in various ways so that repetition does not become boring. Exercises are kept short and varied. There are over 30 different types of exercise. Language that is studied, is introduced into speaking and writing exercises so that passive knowledge becomes active and is transferred into the long term memory.

Unit Structure

Each unit is built around one chapter of the novel. The unit starts off practicing the vocabulary that will be required to understand the texts and videos. The software continually assesses the students' progress and automatically adapts his or her individual learning path to compensate for weaknesses. Language and grammar topics are taught using video lessons and information sheets. Teachers can also make use of the lesson plans and smartboard materials to build upon the knowledge that students have acquired in the online course.

Themes

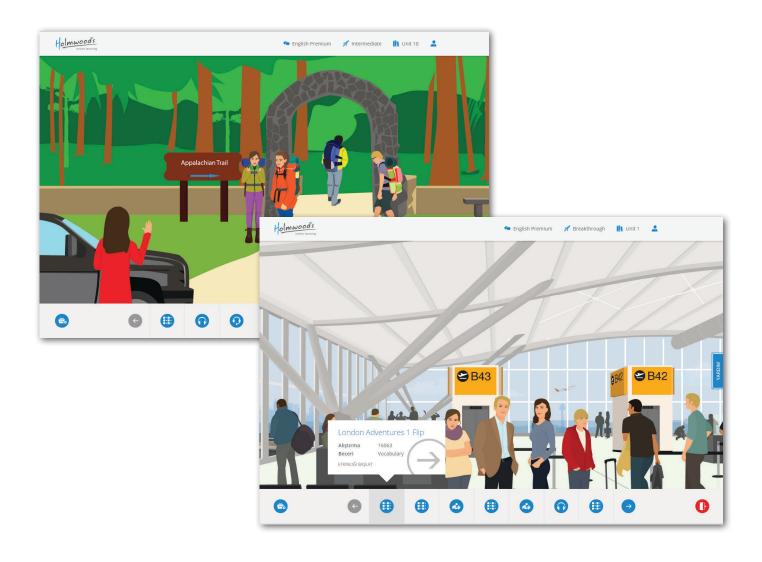
Each chapter of the novel focuses on a number of themes. These will be reflected in the lesson plans for teachers. A detailed overview of themes for each level and unit can be supplied.

Monitoring

Teachers are able to monitor the students' results and will quickly see if there is an area where students need help. Certificates can be downloaded providing proof of students' attainment.

Testing

At the end of each unit is a short online test. Holmwood's also provides a more comprehensive offline test. Tests and goals can be scheduled by teachers.



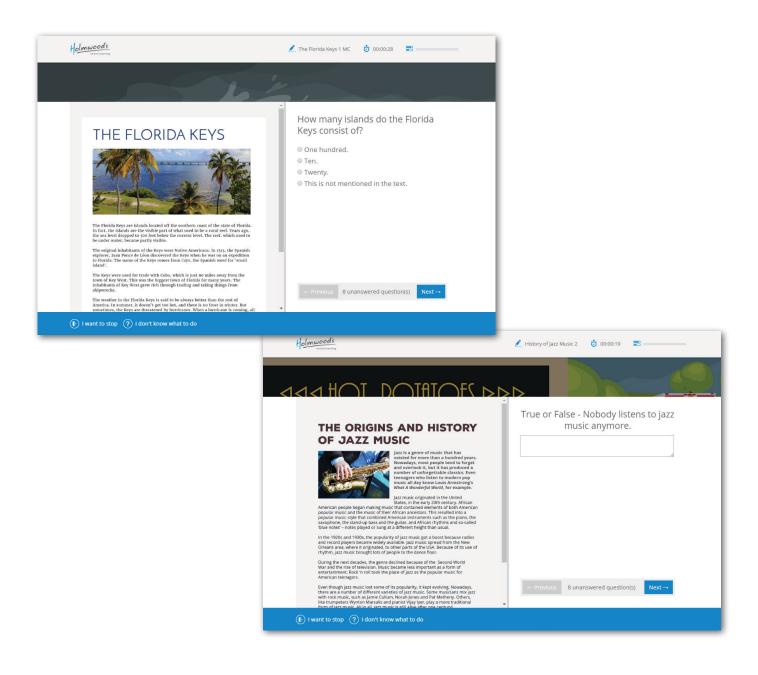
Student Area

Skills

The online course teaches and practices the following skills: reading, listening, vocabulary, writing, speaking and grammar.

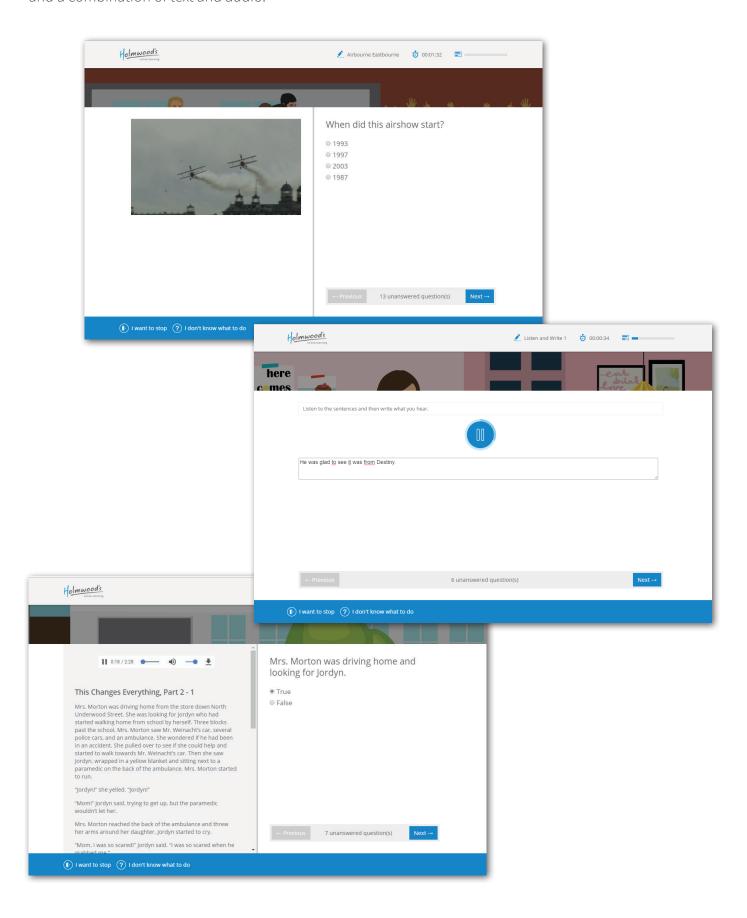
Reading

In each unit students read a new chapter of the novel as well as supplementary material to ensure that they are exposed to various styles of writing. Each text is used in different types of exercises.



Listening

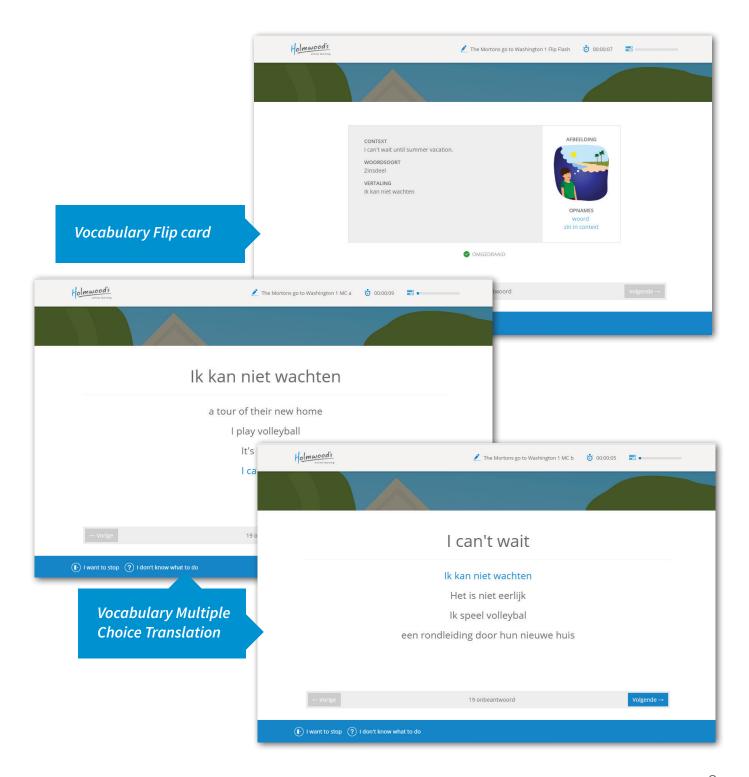
Listening is practiced by doing exercises with videos, audio and a combination of text and audio.

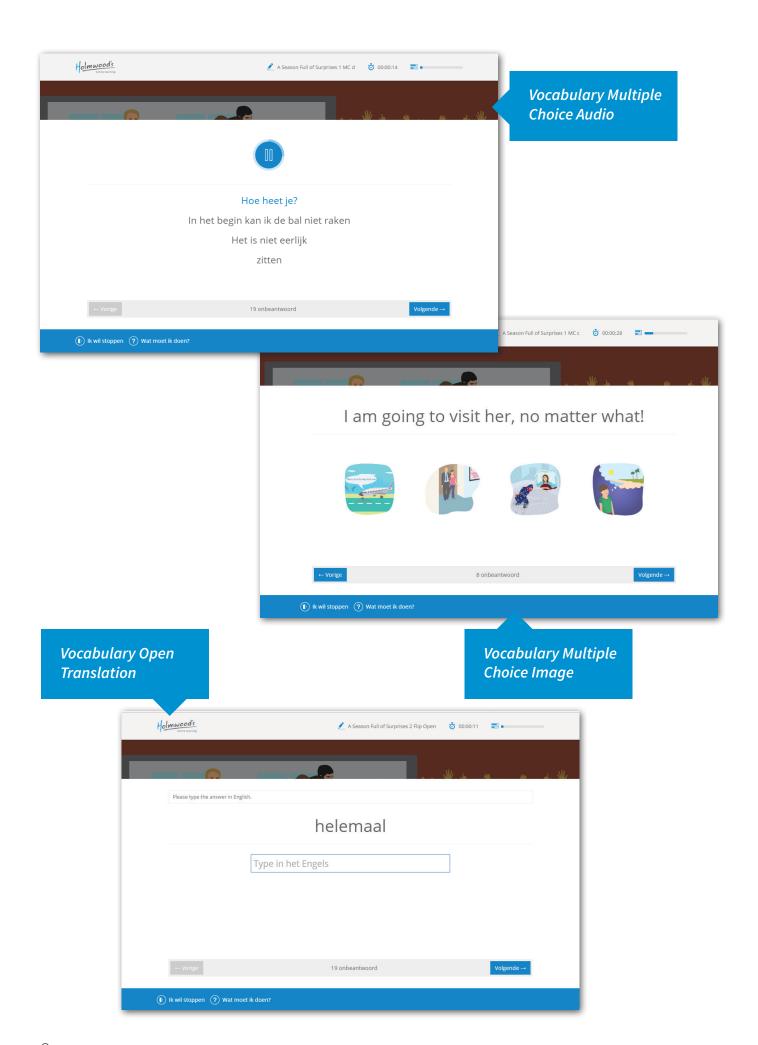


Vocabulary

Vocabulary is trained within an intelligent trainer that learns which words students struggle with and which ones they learn quickly or perhaps already know. Periodically easier words are recycled to ensure that nothing is forgotten. The vocab trainer consists of learning and testing exercises which are placed strategically throughout the course.

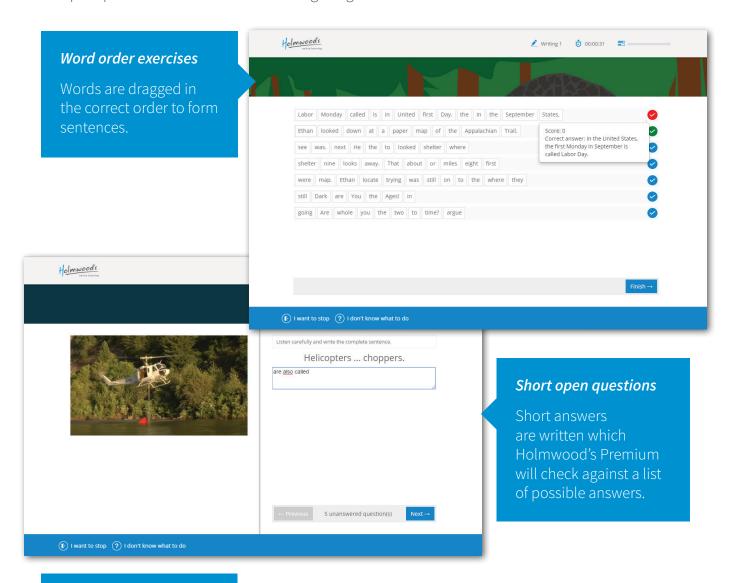
Vocabulary is trained and tested using written words both in a context sentence and on their own. Students must also listen to the words and sentences being spoken. Finally each context sentence is illustrated with an image. Using these three forms of input helps students to remember words more easily.





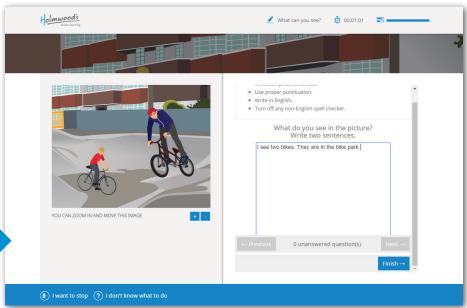
Writing

Writing is practiced by three different types of exercises: word order exercises, short open questions and letter or text writing assignments.



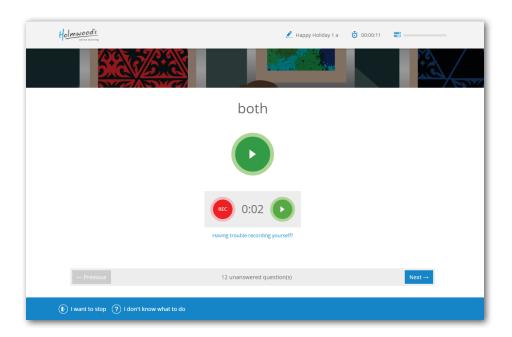
Letter or text writing

Students are given clear assignments to write letters or texts. On completion the submitted letters or texts will be checked firstly by the program and then by a person. The checked letters or texts will then be made visible to the student and teacher with accompanying comments.



Speaking and pronunciation

Speaking and pronunciation are trained together in one application. Students listen to a native speaker. They then record themselves imitating the native speaker and playback the recording to compare their speech, to that of the native speaker. Once the student is satisfied they can move to the next word or sentence. This self assessment stimulates students to listen to the subtle differences in native and non native speech.



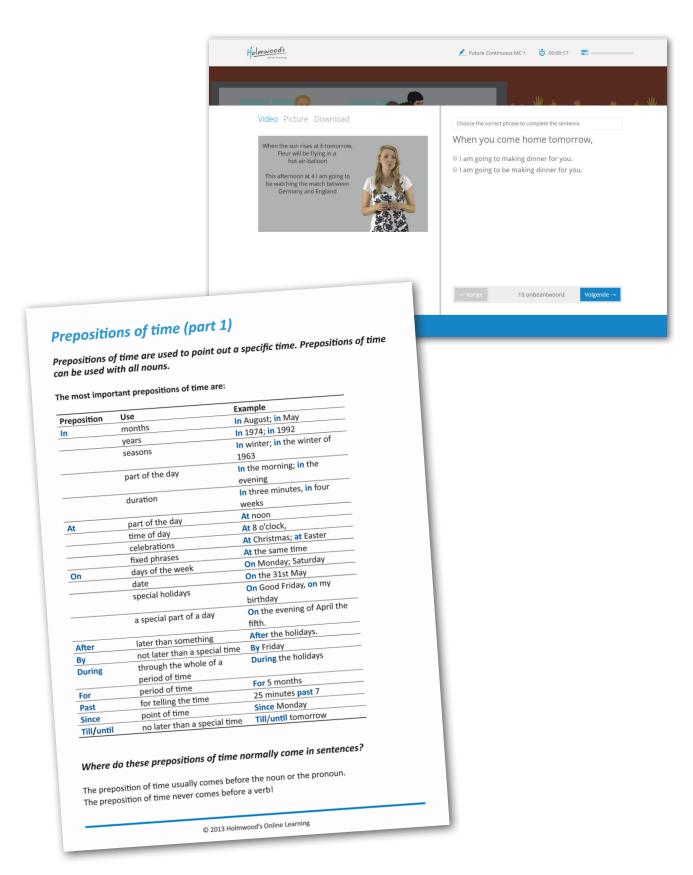
Reviewing tool for teachers

Teachers can review their students' speaking entries and see how they perform.



Grammar

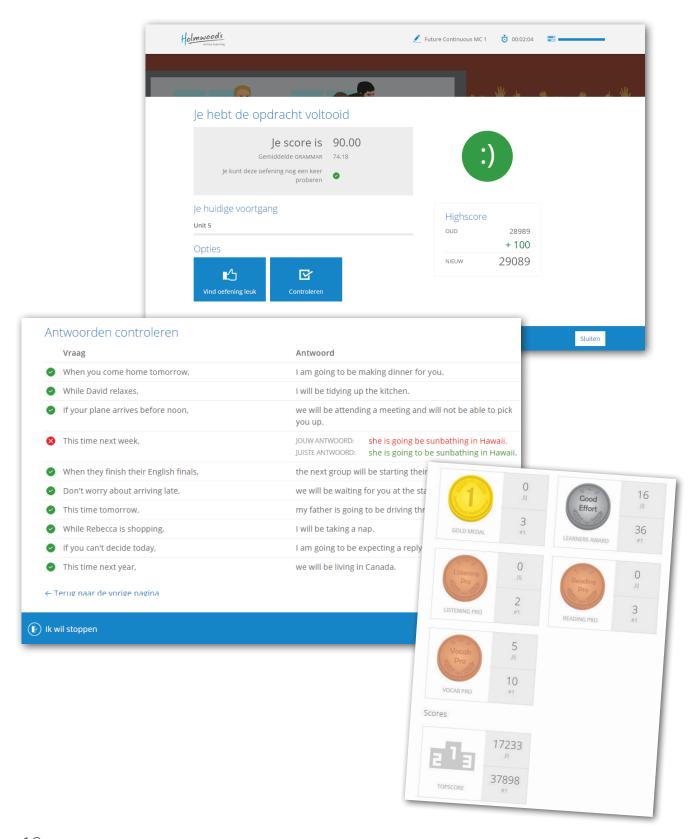
Grammar is practiced using various exercise types. The exercises are accompanied by grammar explanation videos and downloadable grammar sheets.



Grading, feedback and gamification

Immediately after completing an exercise, students get a grade and are able to check their answers. Letter or text writing exercises will be manually corrected within 48 hours.

Points and medals are awarded to students for good effort and grades. Not only will the points and medals stimulate students to perform well, but as a teacher you can increase the value by creating class or inter-class competitions with your own rewards.



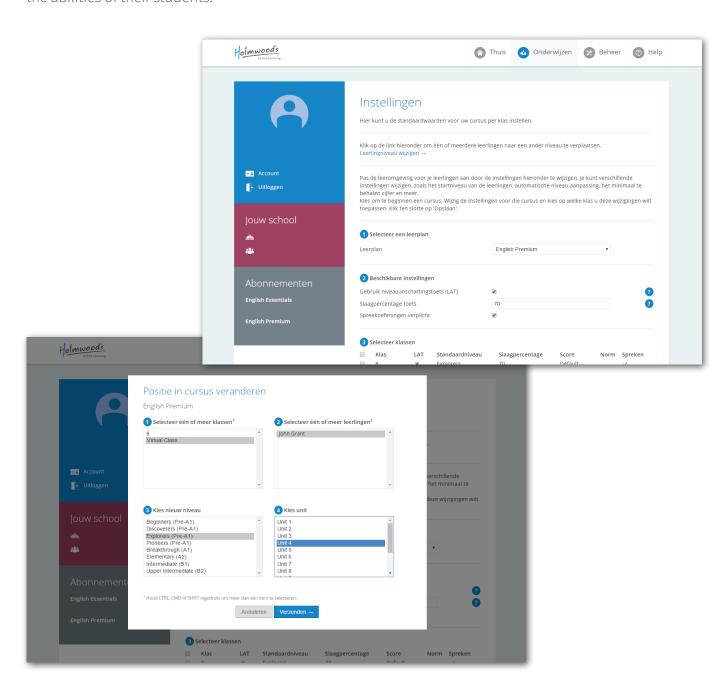
Teachers' Area

The Teachers' Area can be divided into three parts:

- Course settings
- Teaching
- Monitoring

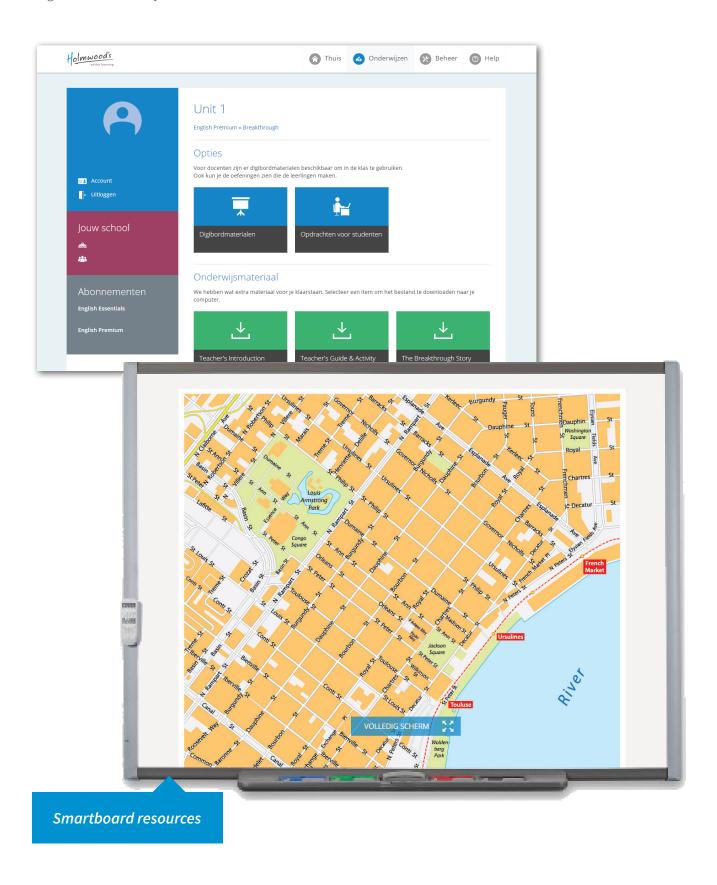
Course Settings

Course settings allow teachers to fine tune the course to their specific requirements and the abilities of their students.



Teaching

The teaching area contains the lessons plans and smartboard resources for day to day teaching. The vocabulary lists and other course information can be found here.



Lesson plans & vocab lists

Holmwood's Online Learning | Intermediate Activity Sheets | Unit 3





© Holmwood's Online Learning 2015

4 Special Occasions

Primary Lesson Aim

To discuss special occasions and celebrations.

Secondary Lesson Aim

To practice listening and describing.

Pre class preparation

Print and possibly laminate the images, You can also find your own images and print them. The ones we supply are only examples. You should have at least 2 different images, preferably more. You should print enough for one copy per student.

Student preparation

Students should have completed at least 75% of Elementary (B1) Unit 3.

Warming up (10 minutes)

Remind students that Mr. Morton's job has some danger associated with it. What happened to him in the story? If necessary, display the excerpt on the board and read it as a class. (Answer: His boss warned him that story? If necessary, display the excerpt on the board and read it as a class. (Answer: His boss warned him that the Carlinis might bribe him, or worse). If you were Mr. Morton, how would you react if you were in his position? As a class, brainstorm some other potentially dangerous jobs. (Suggested answers: firefighter, miner, race car driver, policeman, construction worker, soldier). What makes these jobs dangerous? Why do people take dangerous in the construction worker, soldier).

dangerous jobs?

Activity 1 (15 minutes)

Resource: B1_3_4_A1 SB

Tell students to take out their pens and notebooks or give them paper. Explain that you will describe a picture to them and they have to draw it. You can either use the images provided in the resources or your own, Obviously, do not show the images on the smartboard until after you have described it.

It is useful to give some instructions about the dimensions of the picture before you start. Speak slowly and repeat yourself to make sure students understand. Once you have finished get the students to show you their pictures and show them the original.

Activity 2 (20 minutes)

Resource: B1_3_4_A2 P

Put students into pairs and hand out the images, making sure that only one student in each pair can see the picture. The students will now describe the picture to their partner. Let students take turns doing this till either all the images are used or time runs out.

Holmwood's

mediate Unit 3

ned in previous units are shown in blue.

hug interior

look forward to miaht

no matter what

pause peephole

auestion

row scream

speechless spent stay around long enough

stun suddenly

rang

There are a couple of books on the table "Do you think The Matrix is a good movie?" "Absolutely!" It was a real adventure going to the Amazon jungle. I love the sea and playing on the beach.
The stoplight changed from red to green. The stuphyllt changes from the to growing I need to check to see if I have enough money. The crowd cheered when Ronaldo scored a goal. The girl rings the doorbell.

If you work hard I will give you some extra money.

We had a fantastic holiday!

We ster is going to Spain. She will be gone until next week. Hold on, I'll be back in a minute! My mom always gives me a hug before I go to school.

The interior of the Louvre Museum is very beautiful. The interior or the course massauri is very act.

I am going to invite all my friends to my party. I am looking forward to my birthday.

i am เบอหาเฐ เภาพลน เอ เกษ มะเมอง. I met Helen at the library. Tomorrow is a big party. I might go and I might not go. I am not sure. I have never been to a concert before.

I am going to visit her, no matter what!

She paused the film when her phone rang. She looked through the peephole and saw her friend. My mom always picks me up from school in her red sports car. Do you know the answer to this question?

I rang the doorbell, but nobody answered. We sat in the front row of the cinema. we sat if the front row of the offerne.

The boy ran outside and screamed: "Fire!" She was so surprised that she was speechless!

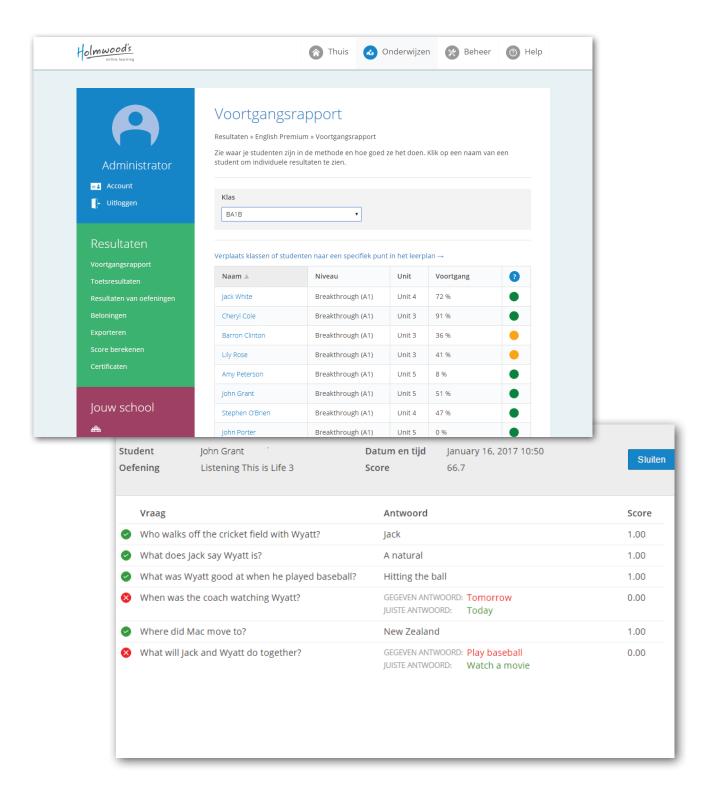
. Wyatt spent several days in hospital. YVYOU SPOIL SOVEID GUYS IT HOSPITCH.
If you stay around long enough, you will meet my friends.

He was stunned when he saw his house destroyed. The car stopped suddenly at the stoplight.

www.holmwoods.eu

Monitoring

Monitoring students could not be easier. With English Premium teachers can see exactly what students have been doing and with one glance they can see who is doing well and who is struggling. It is even possible to see which skill students find easiest or most difficult.



Explore our course

Holmwood's English Premium is a complete English course for primary and secondary education. As they learn, students follow an interesting storyline packed with relevant themes and exciting plot twists. Students learn about the life of fellow teenagers from the UK and the United States and get to know more about the culture of the English speaking world.

The course is based on two main principles:

Immersion: learning by doing

Blended learning: combining personalized online learning with classroom activities

The levels in Holmwood's English Premium are related to the CEFR guidelines and range from pre-A1 to B2. The C1 level will be developed in the near future.

Online learning, personal support

Besides offering an excellent product, we think listening to our customers is highly important.

We would be pleased to advise you when choosing and implementing an English course. We are available by mail and phone for your questions. We also offer training sessions either in person or via video conferencing.



Try for free

Fill in the registration form on our web site for a free trial subscription.

www.methodeengels.nl

 \rightarrow

Contact details

T (085) 303 8478

E sales@holmwoods.eu